## Child Safety Requirements for SLSQ members 18 years +

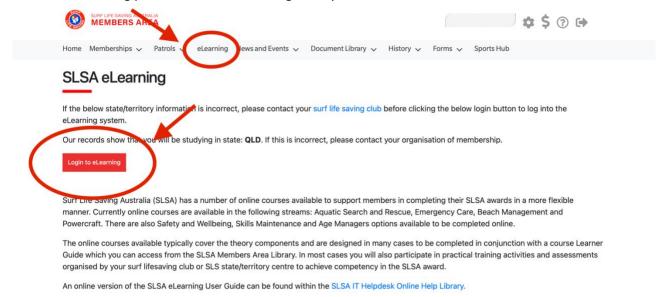
1. Obtain a Blue Card or have your current Blue Card / exemption registered with Pacific SLSC.

Please find instructions on separate document.

- 2. Complete the Online courses through SLSA eLearning (2 separate courses)
- a. Child Safe Awareness
- b. CYRMS (Child & Youth Risk Management Strategy

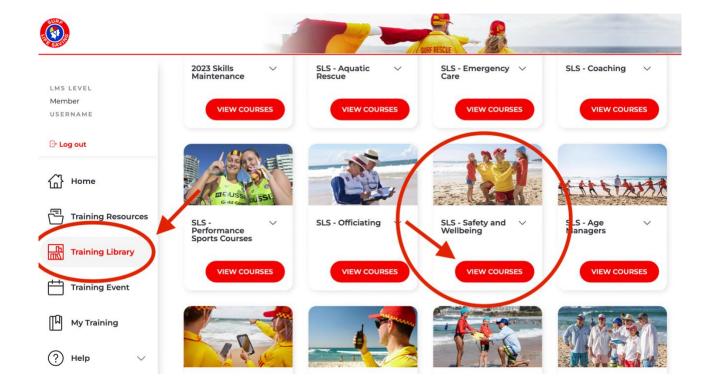
## Guide to Finding the Courses:

Go to the eLearning portal and to the "Training Library".

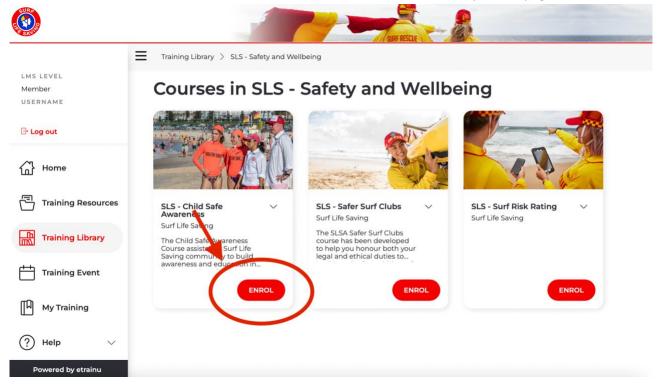


## CHILD SAFE AWARENESS

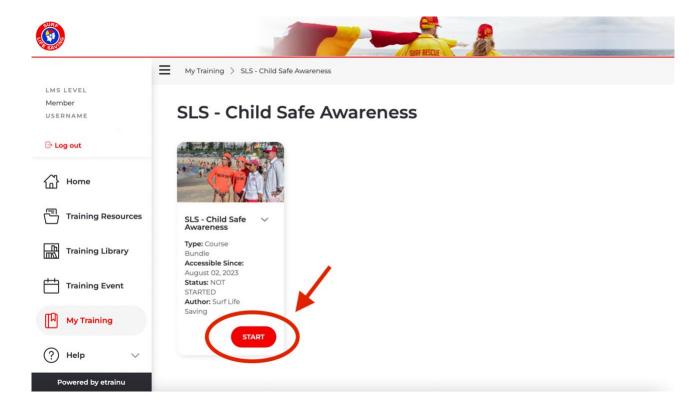
Find "SLS Safety and Wellbeing" and click "View Courses".



In the next window, find "SLS – Child Safe Awareness" and click "Enrol" (example next page)

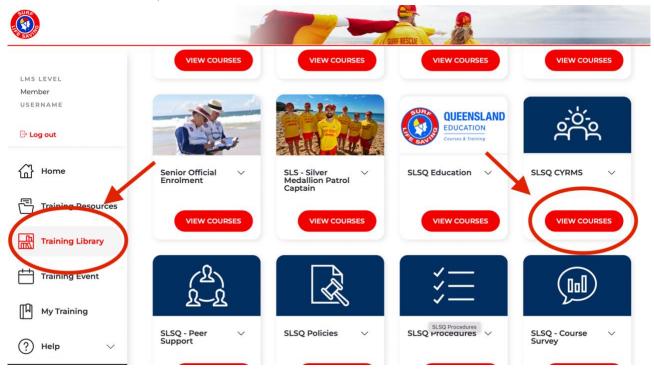


At the next window, click "Start" and follow the instructions and prompts.

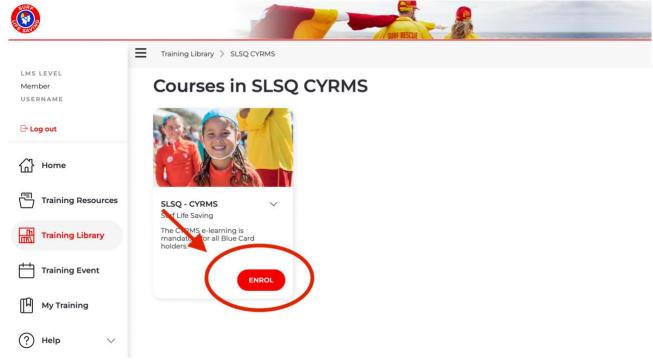


## **CYRMS**

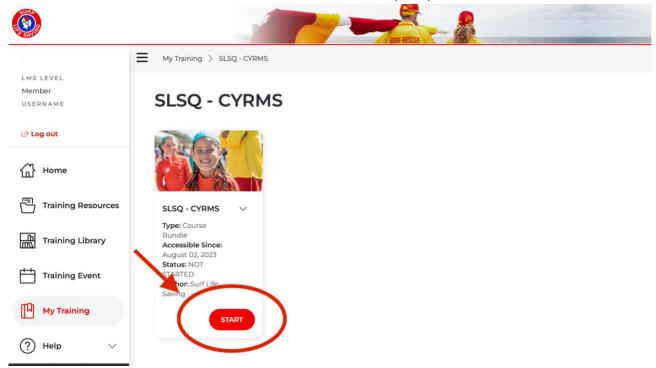
Scroll down to find "SLSQ CYRMS" and click "View Courses".



In the next window, find "SLSQ – CYRMS" and click "Enrol" (example next page)



At the next window, click "Start" and follow the instructions and prompts.



These courses must be completed each season for all members that are 18 years and over.